Emerging Psychopathology Moderates Upward Social Mobility: The Intergenerational (Dis)continuity of Socioeconomic Status

Marie-Hélène Véronneau

Université du Québec à Montréal

Lisa A. Serbin, Dale M. Stack

Concordia University

Jane Ledingham

University of Ottawa

Alex E. Schwartzman

Concordia University

Source: Véronneau, M.-H., Serbin, L. A., Stack, D. M., Ledingham, J., & Schwartzman, A. E. (2015). Emerging psychopathology moderates upward social mobility: The intergenerational (dis)continuity of socioeconomic status. *Development and Psychopathology*, 27, 1217-1236. doi: http://dx.doi.org/10.1017/S0954579415000784.

This article has been published in a revised form in Development and Psychopathology. The final published version is available online with the following doi:

http://dx.doi.org/10.1017/S0954579415000784. This version is free to view and download for private research and study only. Not for redistribution or re-use. Copyright © Cambridge University Press 2015.

Author Note

Funding supporting this study was provided in part by the Social Sciences and Humanities Research Council, the Fonds de Recherche du Québec—Société et Culture, and the Fonds de Recherche du Québec—Santé. The Concordia Project originated in 1976 under the direction of Jane Ledingham and Alex E. Schwartzman. The intergenerational project is directed by Lisa A. Serbin, Dale M. Stack, and Alex E. Schwartzman. We extend our gratitude to the graduate students, undergraduate students, research assistants, and volunteers for their hard work on the Concordia Project. We also wish to thank Claude Senneville, Guang Hui Li, and the Concordia Project team for their assistance in data collection and analysis, Véronique Martin for assistance in manuscript formatting, and Cheryl Mikkola for editorial assistance with this manuscript. Also appreciated is the help and support of the participating schools, teachers, and personnel. Finally, we are most indebted to the participants and their families.

Correspondence concerning this article should be addressed to Lisa A. Serbin, Centre for Research in Human Development and Department of Psychology, Concordia University, 7141 Sherbrooke Street West, PY-170, Montreal Quebec, Canada, H4B 1R6. E-mail: lisa.serbin@concordia.ca Phone: 514-848-2424, ext. 2255. Fax: 514-848-2815.

Abstract

Socioeconomic status (SES) is relatively stable across generations, but social policies may create opportunities for upward social mobility among disadvantaged populations during periods of economic growth. With respect to expanded educational opportunities that occurred in Québec (Canada) during the 1960s, we hypothesized that children's social and academic competence would promote upward mobility, whereas aggression and social withdrawal would have the opposite effect. Out of 4,109 children attending low-SES schools in 1976–1978, a representative subsample of 503 participants were followed until mid-adulthood. Path analyses revealed that parents' (G1) SES predicted offspring's (G2) SES through associations with G2 likeability, academic competence, and educational attainment. Interaction effects revealed individual risk factors that moderated children's ability to take advantage of intra-familial or extra-familial opportunities that could enhance their educational attainment. Highly aggressive participants and those presenting low academic achievement were unable to gain advantage from having highly educated parents. They reached lower educational attainment than their less aggressive or higher achieving peers who came from a similarly advantaged family background. Growing up with parents occupying low-prestige jobs put withdrawn boys and outgoing girls at risk for low educational attainment. In conclusion, social policies can raise SES across generations, with great benefits for the most disadvantaged segments of the population. However, children presenting with emerging psychopathology or academic weaknesses do not benefit from these policies as much as others, and should receive additional, targeted services.

Keywords: Educational attainment level, childhood aggression, social withdrawal, academic achievement, transgenerational patterns

Emerging Psychopathology Moderates Upward Social Mobility: The Intergenerational (Dis)continuity of Socioeconomic Status

Socioeconomic status (SES) is a global concept reflecting individuals' access to resources based on their income, occupation, and education. Among children and adolescents, growing up in a low-SES family is a risk factor for maladjustment, because the association between low SES and psychopathology crosses generations. Parents experiencing mental health issues as a result of their precarious condition have a harder time providing good parenting to their offspring (Conger et al., 2002). Children and adolescents from low-SES families present more internalizing, externalizing, thought, and attention problems than do their peers from middle- or high-SES background (Ashford, Smit, van Lier, Cuijpers, & Koot, 2008; van Oort, van der Ende, Wadsworth, Verhulst, & Achenbach, 2011). Also, the adverse health consequences of low SES in childhood can still be measured years later in adulthood (Cohen, Janicki-Deverts, Chen, & Matthews, 2010). Among adults, low SES affects individuals' mental health, as revealed by higher levels of internalizing symptoms and depression, lower levels of happiness and wellbeing, and higher incidence of dementia (Almeida, Neupert, Banks, & Serido, 2005; Menec, Shooshtari, Nowicki, & Fournier, 2010; Murphy et al., 1991; Pinquart & Sörensen, 2000; Yang, 2008). In spite of the tendency for SES to be relatively stable across generations, some children from low-SES backgrounds find their way out of poverty. Child characteristics that contribute to (dis)continuity in SES from one generation to the next were the focus of this study.

A lifespan perspective on SES requires that various components of this construct (education, income, occupational prestige) be studied separately rather than be aggregated in a single index of adult adjustment. In fact, as a general rule, education is a precursor of occupational status later in adulthood, which itself predicts lifetime income (Dubow, Boxer, & Huesmann, 2009; Grubb, 1993; Johnson, Brett, & Deary, 2010; Judge, Klinger, & Simon, 2010;

Schoon, 2008). In this context, educational attainment in early adulthood can be conceptualized as a mediator of the association between early life influences and other SES components that can be reliably measured only at around midadulthood (income, occupation, neighborhood [dis]advantage). In line with this idea, children's success in school is largely accounted for by a combination of child psychological disposition, competence, and mental health (Beal & Crockett, 2010; Dubow et al., 2009; McLeod & Kaiser, 2004).

The Intergenerational Transmission of SES

Conger and Donnellan (2007) have proposed three developmental theories to account for differences in SES levels in the adult population and for the continuity of SES across generations within families. First, the social causation model suggests that financial strain creates parental stress and suboptimal parenting practices, whereas financially secure parents are able to build a supportive environment for their children by using the material, social, and educational resources they have access to. It is easier for socioeconomically privileged parents to maintain good psychological health, which has a positive impact on their interactions with their children (see also McLoyd, 1998). In contrast, the social selection model proposed by Conger and Donnellan (2007) suggests that parents' financial resources (or lack thereof) have only a spurious association with children's future SES. Instead, parental characteristics that contribute to higher SES level in the family (e.g., intelligence and skills that open the door to better jobs) are passed on to their children through genes or social learning processes, and individuals who have inherited such characteristics from their parents will be able to secure higher SES levels when they become adults. A third model proposed by Conger and Donnellan (2007), the interactionist perspective, combines elements from the other two models. More important, it is the only model that acknowledges that parenting practices and the contexts created by parents for their children can be influenced by children themselves, thus suggesting that children play an active role in

determining the SES level they will reach in adulthood. The interactionist model incorporates the principle of transactional processes as a central element of human development. It also focuses on interaction (i.e., moderation) effects between child characteristic and their social environment.

These two aspects of the interactionist model will be discussed in turn.

Transactional processes are mutual and reciprocal exchanges involving individuals and their environment that bring about an interrelated series of changes observable both in the individuals and their context (Bronfenbrenner & Morris, 2006; Cicchetti, 1993; Sameroff, 1975). Transactional models are a subtype of mediation model in which the variables are not simply predictors, mediators, or outcomes; rather, the variables play all these roles in sequence during a certain period of time (Véronneau & Vitaro, 2007). One example would be the reciprocal influences between parents who engage in stimulating activities with their young children, who enthusiastically participate in those activities. As a response, parents bring up the level of cognitive stimulation they provide to their children, who develop greater cognitive aptitudes, thus requiring the parents to continuously adjust to their child's ability.

Even though transactional processes can be captured only by repeated measures, a transactional model can also be used as an underlying theoretical framework that guides research questions about global and long-term development. According to Conger and Donnellan (2007), the interactionist perspective suggests that a more advantaged family context provides more resources to children, which enables them to develop skills and behaviors that support their academic success. These skills may include emotion regulation, prenumeracy and preliteracy, and the ability to use certain tools (pencils, books, computers). Later on, children can influence their parents, teachers, and peers to support them in academic activities because they have learned how to control inappropriate social behaviors (e.g., excessive aggression or withdrawal), how to be friendly, and how to focus and learn in structured contexts.

7

An important complement to the interactionist perspective was later added by Donnellan, Conger, McAdams, and Neppl (2009), who pointed out that children's individual characteristics can also play a moderating role in the intergenerational transmission of SES. In contrast with transactional effects, which represent the mechanisms through which certain variables influence each other over time, moderation effects represent the contexts in which certain variables exert their influence. To illustrate, children's academic competence is a mediator of parents' SES if the family resources (e.g., access to better schools and private tutors) enable the child to develop the academic skills needed to attend college and subsequently obtain a prestigious and well-paid job. Conversely, a child's academic competence is a moderator of parents' SES if it is a necessary condition for parents' SES to be transferred to their child. If children of high-SES families reach high SES themselves as adults only if they have sufficient academic competence to benefit from the educational opportunities provided by their parents, then the child's academic competence is a moderator of parents' SES. In terms of intergenerational continuity, children's academic competence may be involved in mediational and moderational processes simultaneously.

Only a few studies have evaluated children's own influence on their future SES level (Conger, Conger, & Martin, 2010). Extant research tends to support the hypothesis that children's characteristics (e.g., academic achievement, mental health, antisocial behavior, personality characteristics) play a mediating role in the relation between parents' SES and children's future SES (Haas & Fosse, 2008; Martin et al., 2010; Schofield et al., 2011; Schoon et al., 2002; Trentacosta et al., 2010; Wickrama, Conger, Lorenz, & Jung, 2008). Past studies have focused mostly on a single aspect of child adjustment at a time, which raises the question whether distinct aspects of child adjustment (i.e., both in the social and academic domains) could contribute independently to the prediction of their future SES. In addition, the possibility that children's characteristics could act not only as mediators but also as moderators has been raised, but has

received little empirical attention (Bradley & Corwyn, 2002). On the one hand, children's adaptive characteristics, like their academic competence or social skills that promote their social intergration, could protect them from negative outcomes usually associated with growing up in a socially and economically disadvantaged family. On the other hand, emerging psychopathology (e.g., internalizing and externalizing symptoms) could prevent children from benefiting from the advantages of growing up in a middle- or high-SES family. In both cases, children's characteristics could help account for the discontinuity in SES across generations.

Because of the close association between education and employment opportunities, students' academic competence and educational attainment represent important variables that may lead to higher SES levels in adulthood and that could, by the same token, lead to a brighter future for some children who grew up in poverty. Academic engagement and achievement are known predictors of educational attainment (Hardy et al., 1997; Marjoribanks, 2005; Melby, Conger, Fang, Wickrama, & Conger, 2008). Also, positive social adjustment may contribute to social mobility through its impact on educational success: having good social skills and low levels of aggressive behaviors improves children's chances of reaching high academic achievement and decreases their risk for grade retention and school dropout (Agostin & Bain, 1997; Jimerson, Ferguson, Whipple, Anderson, & Dalton, 2002). In contrast, externalizing disorders may negatively affect educational attainment and subsequently compromise SES because they increase risks of problem drinking, unemployment, early parenthood, and instability in one's career path (Caspi, Elder, & Bem, 1987; Kokko & Pulkkinen, 2000; Kokko, Pulkkinen, Mesiäinen, & Lyyra, 2008; Miech, Caspi, Moffit, Wright, & Silva, 1999; Serbin et al., 2011). Internalizing symptoms (e.g., social withdrawal) may also contribute to lower educational attainment, although mixed findings have emerged (Parker & Asher, 1987; Rapport, Denney, Chung, & Hustace, 2001; Risi, Gerhardstein, & Kistner, 2003). Lack of attention to possible

gender differences may generate inconsistent results. Caspi, Elder, and Bem (1988) found that shy boys were less successful in reaching major adult milestones in their family life and career, whereas shy girls were just as adjusted as their outgoing peers. In sum, various individual child characteristics have been identified that can help predict and understand their course towards high or low SES in adulthood. Nevertheless, many factors in their global environment can also play a role, as discussed below.

Sociohistorical Factors Facilitating Upward Mobility in SES From G1 to G2

The intergenerational continuity of SES is largely associated with familial factors, but sociohistorical factors can also influence the extent to which individuals can change their position within the hierarchy of their social group, relative to their origins (Beller & Hout, 2006). This idea is consistent with the bioecological model (Bronfenbrenner & Morris, 2006), which suggests that macrosystems influence individual development, as shown in several studies. For example, Schoon and colleagues (2002) observed that in spite of an overall improvement in material conditions for individuals born in the United Kingdom in 1970 beyond conditions of a cohort born in 1958, socioeconomic inequalities between children raised in low versus high SES families were more pronounced in the 1970 cohort. Thus, social mobility decreased over time, making it harder for the 1970 cohort to move up the social scale than it had been for the 1958 cohort. However, global interventions have also proven to benefit those who have the greatest needs. For example, the Child-Parent Center Education Program offered to inner-city Chicago families targeted low-SES families to help break the cycle of poverty and had enduring positive consequences for the children, as shown by higher levels of SES once they became adults and up to 25 years after receiving the program (Reynolds, Temple, Ou, Arteaga, & White, 2011).

When education is made more accessible to an entire population through significant changes in governmental policies, some individuals may be in a better position than others to take

advantage of these new opportunities and thus increase their status within their society, whereas others have a hard time increasing or even maintaining their position. Historical periods when social policies and the job market undergo radical changes and restructuring can represent "natural experiments" that facilitate the study of individual factors that play a role in the (dis)continuity of SES across generations. The historical period following the Quiet Revolution in the Canadian province of Québec therefore presents an interesting opportunity to investigate those questions.

In the mid-1950s through the mid-1960s, the Canadian province of Québec witnessed political events and social movements that worked together to open up new educational and economic opportunities for Québécois children who were born at around this time (Lacoursière, Provencher, & Vaugeois, 2011). Until then, people living in the only predominantly French-speaking province in Canada had been occupying mainly low-status, agricultural and working-class occupations. In the 1960s the Québécois people experienced the Quiet Revolution (Langlois, 1992). A new government put in place social policies that led to expanded opportunities for secondary schooling and the creation of a new system of colleges and public universities that facilitated the population's access to higher education. As a consequence, children born in the 1960s and 1970s were able to get the education required to access positions that provided better income than those of their parents. Because of technological innovations that decreased the demand for manual labor, jobs in industry and trade became increasingly common. As a result, the increase in SES across the Québec population narrowed the gap between Québec and other Canadian provinces.

The possibility for greater variation in SES outcomes for Québécois children growing up in the 1960s and 1970s than for those who grew up earlier or later on makes this historical period particularly well suited for identifying personal characteristics that help individuals improve their

own social condition versus those that precipitate the deterioration of their situation relative to that of their age cohort, and also relative to their family background. These issues are quite relevant today, considering global changes in the structure of job markets. The increasing demand for a well-trained and educated workforce is not restricted to developed countries, such as Canada, the United States, and Western European countries, because the number of qualified workers in developing economies also does not meet employers' needs (Sondergaard, Murthi, Abu-Ghaida, Bodewig, & Rutkowski, 2012).

This Study

Following the interactionist model (Conger & Donnollan, 2007), we examined whether children's characteristics played mediating and moderating roles in the (dis)continuity of SES from one generation to the next, by studying 503 families followed during a 30-year period and including two generations. The second generation in this sample (G2) attended school in the 1970s and 1980s, following the educational reforms introduced in the 1960s and early 1970s. Our first hypothesis was that SES indicators measured from G2 participants are significantly higher than those measured from their parents (G1). Our second hypothesis was that emerging psychopathology from middle childhood to early adolescence, taking the form of high levels of aggression and social withdrawal as reported by peers, mediates the association between parents' (G1) SES and child (G2) educational attainment. In turn, G2 educational attainment was hypothesized to predict G2 adult SES. Adaptive child characteristics (academic competence and likeability) were also included as mediators. Our third and most important hypothesis relevant to this special section about "the influential child" was that intergenerational transmission of SES from G1 to G2 is moderated by child characteristics. We tested interactions between each component of G1 SES (occupational prestige, educational attainment, and neighborhood risk) with children's aggression, social withdrawal, likeability, and academic competence in the

prediction of G2 participants' educational attainment. Based on the work by Caspi et al. (1988), we also hypothesized that the moderating effect of social withdrawal would have different effects on boys than on girls, such that it would accentuate the risk of reaching low educational attainment among boys but not among girls.

Method

Overview of the Design and Procedures

Participating families were originally screened and selected between 1976 and 1978, when the G2 participants (then age 7–13 years) were attending French-language public schools serving lower income, inner-city neighborhoods of Montreal. Records of standardized educational testing were obtained from official records at the end of the academic year in which the child participated in the screening procedure. Phone and home interviews were conducted with the child's family to obtain demographic information (e.g., G1 participants' educational attainment and occupation). This information was updated by periodic phone interviews with the G1 parents during G2 participant's childhood and with the G2 participants themselves in adulthood. Educational attainment and SES measures for the G2 participants were taken from interviews conducted in the mid-2000s, when the participants were in their mid to late 30s.

Participants

Initiation of the Concordia Project and identification of the original sample. In the school years 1976–1977 and 1977–1978, the Concordia Longitudinal Risk Project began with the screening of 4,109 francophone school children (excluding special education classes) in Grade 1 (born in 1969–1970), Grade 4 (born in 1966–1967), and Grade 7 (born in 1963–1964). These children lived in lower socioeconomic, inner-city areas of Montreal, Québec, Canada. Participation in the screening was voluntary, and more than 95% of the students consented to participate. Following screening, 1,770 children were selected for inclusion in an intensive

longitudinal study, including approximately equal numbers of boys (n = 861) and girls (n = 909) across all grade levels (see Schwartzman, Ledingham, & Serbin, 1985, for detailed descriptions of the original selection procedures).

Description of the participating subsample for this study. The subsample for this study comprised 503 (220 males, 283 females) ongoing G2 participants in the Concordia Project whose complete information regarding G1 and G2 educational attainment and SES was available. In this subsample, 171 G2 participants came from the original Grade 1 cohort (mean age = 7.10, SD = 0.41)), 154 participants were in Grade 4 (mean age = 10.23, SD = 0.58), and 178 participants were in Grade 7 (mean age = 13.22, SD = 0.61). The mean age of total sample at the time of recruitment was 10.23, SD = 2.61. At the time of the mid-adulthood data collection (2002 – 2005), the participating G2 sample had a mean age of 37.06 years (SD = 2.62). Although there was a relatively wide age range among G2 participants at the first assessment, we chose to combine them into a single sample for our analyses considering that we used age-normed measures for those characteristics, such that children's ratings were in relation to same-age peers. Furthermore, a comparison of correlations among study variables before and after partialling out the effect of age revealed that these associations were not influenced by participants' age.

To evaluate the representativeness of the current subsample of 503, the participants were compared and found not to differ significantly from the original Concordia longitudinal G2 sample of 1,770 in terms of childhood behavioral characteristics (i.e., aggression, social withdrawal, likeability or academic achievement scores; see below). They also did not differ from the original sample in terms of educational attainment and SES or in regard to age/sex distribution.

Measures

G1 SES. Three components of SES were assessed for G1 participants (i.e., parents) at the time of original recruitment (1976–1978): occupational prestige, neighborhood risk, and educational attainment. To examine intergenerational continuity in education specifically, we kept educational attainment separate from the two economic indicators. In turn, the two remaining indicators were insufficient to generate a global economic–occupational factor for the G1 participants, so the three measures were kept separate in the analyses.

Occupational prestige was computed based on the highest of the paternal and maternal occupational prestige scores. Scores for G1 occupational prestige ranged from 18.2 (laundry, drycleaning operative) to 81.2 (physician; Nock & Rossi, 1979). For neighborhood risk, blockenumerated census tract data (Statistics Canada, 2001) provided the following sociodemographic information: percentage of households within the immediate neighborhood of the G1 family residence in 1976 (a) headed by a single parent, (b) with total household income below the poverty line, (c) whose head of household had less than a Grade 10 level of education, and (d) whose head of household was unemployed (Roos, Magoon, Gupta, Chateau, & Veugelers, 2004). These scales were combined into a "neighborhood risk" factor. Factor loadings for those components were .870 (single parenthood), .922 (low income), .647 (low education), and .912 (unemployment), together explaining 71.4% of the variance. Sampling adequacy was .742. This sample was disadvantaged compared with the rest of the population on all components except the last one (i.e., head of household being unemployed). Also, both parents reported about their total years of schooling, and the data from the most highly educated parent were used for G1 educational attainment.

G2 childhood aggression, social withdrawal, and likeability. The children were rated on the dimensions of aggression and social withdrawal by means of a French translation of the Pupil Evaluation Inventory (PEI; Pekarik, Prinz, Liebert, Weintraub, & Neale, 1976), which is a

15

peer nomination instrument. The PEI consists of 34 items that load onto three factors: aggression (20 items), withdrawal (nine items), and likeability (five items). Scale scores on the PEI have been shown to be highly reliable, that is, typically greater than .90, including internal consistency coefficients, split half comparisons, and test—retest measures (Pekarik et al., 1976; Schwartzman et al., 1985). Items within each scale are very highly intercorrelated. Alpha coefficients for the study sample were 0.975, 0.920, and 0.900 for aggression, withdrawal, and likeability, respectively. Sample items for the Aggression factor include "those who are mean and cruel toward other children" and "those who fight all the time and get into trouble." Items in the Withdrawal factor include "those who are too shy to make friends easily" and "those who usually don't want to play with others." Likeability items include "those who are liked by everyone" and "those who are especially nice."

The number of nominations received by each child within a class was summed to compute the aggression, withdrawal, and likeability scores, based on the above-mentioned factors. Scores were standardized within sex and class to control for gender differences and class size in base rates of each factor. This procedure enabled appropriate comparisons of each child against relevant norms for gender and age, enabling us to combine participants of different ages at the study onset into a single group for our primary analyses. For a more extensive description of the original methodology and characteristics of the sample, see Schwartzman et al. (1985; 2015) and Serbin et al. (1998). The aggression and social withdrawal scales of the PEI were validated by Lardon and Jason (1992) in relation to teacher reports of externalizing and internalizing dimensions (Achenbach & Edelbrock, 1983). Serbin, Lyons, Marchessault, Schwartzman, and Ledingham (1987) also validated these scales in relation to quantitative observational measures of children's behavior.

G2 academic achievement. Standardized tests of children's ability in mathematics and language arts (French first-language reading and writing) were obtained from the results of standardized testing by the school board in the year of their identification for the project (i.e., 1976–1977 or 1977–1978). Scores are reported in stanines with a population mean of 5 and a standard deviation of 1.

G2 SES. For G2 participants, three economic—occupational indicators of SES were available: occupational prestige, family income, and neighborhood risk. This number of indicators was sufficient to test for the factorial structure of a global SES index, which was deemed satisfactory: Factor loadings for each of the components are .813, .811, and –.630, respectively, for income, occupational prestige, and neighborhood risk, with a sampling adequacy of .603 (KMO) and 57.1% of the variance explained. The global SES economic index was therefore retained for analyses. G2 educational attainment was kept separate from this economic—occupational index.

To measure G2 occupational prestige, we used the same scale as that used for G1 participants (Nock & Rossi, 1979). The G2 occupational prestige scores (ages 34–40) ranged from 18.4 (cleaners and charwomen) to 78.3 (university/college teacher). G2 participants reported on their family income, taking into account both their own and their partner's income. For neighborhood risk, block-enumerated census tract data (Statistics Canada, 2007) provided the same sociodemographic information as that for G1 neighborhoods. Again, the four scales were combined into a "neighborhood risk" factor. The educational attainment variable was measured using G2 participants' self-report of the total number of years of schooling completed.

Procedures

At its initiation, the study was approved by the research committee of the participating school board and by the administration and the teachers' and parents' committees of each

participating school. Subsequently, Concordia University's IRB's approval was obtained each time data collection was carried out.

Initiation of the study (between 1976 and 1978). Within each classroom, boys and girls were rated on the PEI (Pekarik et al., 1976) in separate administrations. Children were asked to nominate as many as four boys and four girls in their class (from class lists) who best matched each item on the PEI. At the end of the school year in which the PEI was administered, the standardized achievement scores were obtained from the school board.

Procedures for obtaining education and SES information. Participating families were contacted and interviewed by phone during the year following their original selection (i.e., in 1976–78) to obtain G1 educational and occupational information as part of a broad assessment of family functioning. The data used for adult G2 educational attainment and SES outcomes in our study were drawn from interviews with the G2s in the mid-2000s, when the sample ranged in age from 34 to 40.

Analytic Strategy

Our hypothesis about the increase in SES from G1 to G2 was tested using paired-sample *t*-tests on measures of educational attainment and occupational prestige, using the SPSS software version 21. Our hypothesis that G2 psychopathology and adjustment in childhood would mediate the relationship between G1 SES and G2 adult SES was tested using structural equation modeling (SEM) with EQS software version 6.1. Hypotheses about G2's childhood characteristics as moderators of the impacts of G1 SES on G2 adult SES were tested using interaction terms in regression analyses conducted with the SPSS software version 21, and subsequently confirmed by adding these interactions in the SEM model.

Results

Preliminary Observations on the Sample Composition

This sample is of particular interest when studying the factors contributing to the continuity and discontinuity of SES from one generation to the next, because of the relatively disadvantaged socioeconomic conditions of the families in which G2 children were raised and their potential for substantial change in those conditions by the time they reached adulthood. Preliminary results will be presented to describe the socioeconomic conditions of this sample relative to Québec provincial averages.

When comparing G1 participants' schooling reported in 1976, with education reported by a representative cohort of Québécois ages 55-64 years in 1996 (Institut de la Statistique du Québec, 2001), we find that the number of individuals who had not completed their Grade 9 education in our G1 sample (51.0%) is significantly higher than what was common in the general population among this generation (37.2%), according to a nonparametric binomial test (p < .001). This finding held for men (52.6% in our sample, compared with 36.0% in the population, p <.001) and for women (49.2% in our sample, compared with 38.3% in the population, p < .001). This confirms that our sample was generally disadvantaged. Data from our G2 sample revealed that these participants were still significantly less educated than the Québec average for their generation, with 27.5% of G2 participants having no secondary school diploma, compared with 19.4% in the overall population (p < .001). This finding held for men (31.1% in our sample, compared with 21.3% in the population, p < .001) and for women (24.8% in our sample, compared with 17.3% in the population, p < .001). This suggests that there is some continuity in the relative disadvantage of these families, even if a comparison between G1 and G2 participants suggests that the situation of the new generation was significantly better than that of their parents.

Descriptive Statistics for G2 Participants

T-tests conducted on all variables revealed only one small but significant gender difference: girls' academic achievement (M = 4.83, SD = 1.59) was higher than boys' (M = 4.47,

SD = 1.49), t(201) = -2.52, p = .01, d = -0.36 (a small effect size). Means and standard deviations for all variables were computed on the full sample and are presented in Table 1, along with correlations among variables. They show that G1 variables are correlated in the expected direction and are also correlated with G2 childhood academic achievement and with G2 educational attainment and SES in adulthood. G2 academic achievement is also correlated with every other childhood characteristic in the expected direction (positively related to likeability but negatively related to aggression and social withdrawal). Children presenting higher aggression scores were rated as marginally less likeable than their peers, but aggression was not significantly correlated with withdrawal issues. Social withdrawal was negatively related to likeability. G2 educational attainment was related to all G2 childhood characteristics, but withdrawal was only marginally related to lower educational attainment. G2 SES was related to all childhood characteristics in the expected directions. It is noteworthy that educational attainment and occupational prestige among G2 males and females were not significantly different within this generally low-SES sample.

For comparison purposes, we also explored gender differences in schooling and occupation status for G1 males and females. No significant gender differences emerged in mothers' and fathers' years of education, with an average of 8.52 years for mothers (SD = 2.80) and 8.61 years for fathers (SD = 3.42). However, there existed a significant difference in the prestige of the occupations held by G1 men and women, t(839) = 6.30, p < .001, d = 0.44 (a small to medium effect size), in that mothers more often occupied lower level positions (M = 30.00, SD = 9.07) than did fathers (M = 34.60, SD = 11.71). Note that the numbers presented here for G1 men and G1 women educational attainment and occupational prestige are lower than the mean scores presented in Table 1 because in our main analyses, we used measures taken from the one parent who had reached the highest education and the highest occupational prestige levels.

Change in SES from G1 to G2

Correlations presented in Table 1 revealed a modest but highly significant level of intergenerational continuity in SES indicators from G1 to G2. Occupational prestige and neighborhood risk measured for G1 participants correlated with the G2 measures at r=.19 and r=.18 (p<.001), respectively. These correlations reflect small effect sizes; however, mediumsized effect emerged for the intergenerational continuity in educational attainment, r=.32 (p<.001). It is noteworthy that these G1 indicators of SES are all significantly associated with the same indicators as measured in G2 participants, except for G1 occupational prestige and educational attainment, which do not predict G2 neighborhood risk.

Beyond these findings regarding observed continuity in SES within families, a more interesting question is whether global changes in SES indicators occurred from one generation to the next. In line with our first hypothesis, paired-sample t-tests showed that the average occupational prestige score for G1 participants (M = 36.77, SD = 10.85) was significantly lower than for G2 participants (M = 40.98, SD = 12.24), t(502) = 6.41, p < .001, d = 0.29 (a small effect size). Similarly, significantly fewer years of education were completed by G1 participants (M =9.53 years, SD = 3.00) than by G2 participants (M = 12.40 years, SD = 2.62), t(502) = 19.62, p < 10.00.001, d = 0.88, an increase of nearly 3 years between generations (a large effect size). These results are even stronger when considering that occupational prestige and educational attainment in G1 were coded as the maximum level reached by either of the parents. Figure 1 shows G1 and G2 educational attainment in the overall sample and as a function of G1 occupational prestige. In this graph as in the following, the bars represent G2 participants' educational attainment, whereas the dotted horizontal lines represent G1 educational attainment, thus showing not only the difference in educational attainment across subgroups of G2 participants, but also between participants from each of these subgroups and their parents.

Modeling the Intergenerational Continuity of SES within Families

We modeled the intergenerational continuity of SES using SEM. We evaluated model fit using Hu and Bentler's (1999) guidelines, according to which good model fit is reached when the chi-square value is nonsignificant, CFI values are at .95 or more, root mean square error of approximation (RMSEA) values are at .06 or less, and standardized root mean square residual (SRMR) values are at .08 or less.

Building the initial model. Because of the longitudinal nature of the model that involves several key transition points at which specific mediators are expected to play a role in either the transmission of SES or in a process of shifting familial predispositions, we built the initial model in two steps. Step 1 (Figure 2) involved a preliminary test of G2 childhood characteristics as predictors of G2 adult outcomes (educational attainment and SES). From past studies, it was not clear whether we should have expected the relationship between childhood characteristics and adult SES to be entirely mediated by educational attainment, or if we could expect childhood characteristics to predict SES independently of educational attainment. Therefore, these two possibilities were statistically contrasted. In both models, there was a direct path from G2 educational attainment to G2 SES. A first model was tested that included only paths from G2 childhood characteristics to educational attainment (black arrows in Figure 2) and that represented the influence of childhood characteristics on adult SES, which is fully mediated by educational attainment. In a second model representing a partial mediation of the association between G2 childhood variables and G2 SES, we also included all paths representing the direct influence of G2 childhood characteristics on future SES and educational attainment (black arrows and gray arrows in Figure 2). The fit of these two models was statistically compared to help us decide which one would be included in the broader model to be tested in Step 2. The chi-square difference test revealed that the partial mediation model (with direct paths from childhood

characteristics to SES and to educational attainment) had a better fit than did the full mediation model, $\chi^2(4) = 21.61$, p < .001. Therefore, the partial mediation model was used as a basis to develop a broader model in Step 2.

In Step 2 (Figure 3), we started with the best fitting model from Step 1 and added G1 predictors. On the basis of past studies showing significant continuity between years of education and SES across generations, we first ran a "direct effect" model, which included three direct paths from G1 characteristics and their corresponding variable in G2 (see the three black arrows from G1 variables to G2 educational attainment and G2 SES). Then, we tested the "mediated effect" model, that also included the 12 paths from G1 characteristics to G2 childhood characteristics (depicted by gray arrows in Figure 3). This model represents the partial mediation of G1 influences to G2 educational attainment and SES through the characteristics displayed by G2 participants in childhood. The fit of these two models was statistically compared, and the chi-square difference test revealed that the mediated effect model (with direct paths from G1 variables to G2 childhood characteristics) had a better fit than did the direct effect model, $\chi^2(12) = 73.04$, p < .001. Therefore, all the paths presented in Figure 3 were used in the initial model.

Building the final model. Fit indices indicate that the initial model provided an adequate fit to the data, $\chi^2(11) = 8.47$, p = .67, CFI = 1.00, RMSEA = .00, and SRMR = .02 (see Figure 4). Although model fit was adequate, we inspected modification indices to see whether a more parsimonious model could still offer an adequate fit to the data. Lagrange multiplier tests revealed that many paths included in the initial model were not significant, so they were removed one by one to yield a more parsimonious model with possibly better fit. Fit indices for the trimmed model appeared to be just as good as those for the initial model, $\chi^2(22) = 18.06$, p = .70, CFI = 1.00, RMSEA = .00, SRMR = .03. The chi-square difference test confirmed that the final,

more parsimonious model did not lead to any significant loss in model fit, compared with the initial model, $\Delta \chi^2(11) = 9.59$, p = .57.

Gender differences. To explore differences between boys and girls with respect to the pattern of relationships among the variables in the final model, we ran a multiple-group "constrained" model in which both genders were assumed to have equivalent path coefficients (regressions and correlations). Modification indices suggested that the constraint placed on the path from G1 occupational prestige to G2 likeability should be lifted across genders, and this coefficient turned out to be significant only for girls. The same strategy led to the discovery that the path from G2 aggression to G2 educational attainment was significant only for boys. Our final model is presented in Figure 5, with distinct standardized coefficients for boys and for girls. Only the two paths reported above can be assumed to be significantly different across genders. All other paths were constrained to equality, such that their unstandardized values (not reported in the figure) are identical, even if their standardized values presented in the figure may differ slightly. The final model explained 30% and 28% of the variance in G2 educational attainment for boys and for girls, respectively, as well as 24% and 30% of their respective variance in G2 SES, when considering the sum effect of all of their predictors.

Summary of direct effects. With regard to direct paths from G1 SES or educational attainment to similar variables in G2, we found significant continuity for educational attainment. G1 neighborhood risk (i.e., the characteristics of the neighborhoods in which the G2 participants were raised) predicted G2 SES, but G1 occupational prestige did not. With respect to the relations between G1 predictors and G2 childhood characteristics, we found that G1 educational attainment, occupational prestige, and neighborhood risk all predicted G2 academic achievement, but none of the G1 variables predicted G2 aggression and social withdrawal. G2 likeability is a

special case because it appears to be more highly influenced by G1 characteristics among girls than among boys. In fact, occupational prestige predicted likeability only among the girls. Also, a marginally significant path emerged between G1 educational attainment and G2 likeability, which led us to look at specific values for girls and for boys. We found that this path was significant among girls but not among boys. Because there was no modification index suggesting a significant gender difference, this result must be interpreted with caution. Unexpectedly, we found that living in a higher risk neighborhood with one's parents is related to higher peer ratings of likeability. Finally, the two childhood characteristics that could be reliably predicted from G1 variables (likeability and academic achievement) were direct predictors of both educational attainment and G2 SES in adulthood. G2 childhood aggression predicted boys' but not girls' educational attainment.

G2 childhood characteristics as mediators of G1 predictors. Specific indirect effects were tested to understand the developmental chain accounting for participants' SES attainment in adulthood. Unless otherwise indicated, the following results apply to boys and to girls.

First, several indirect paths led from G1 occupational prestige to G2 SES. The indirect path from G1 occupational prestige to G2 SES through academic achievement and educational attainment was significant (β = .02, p < .05). The shorter indirect path involving only academic achievement (not educational attainment) was only marginally significant (β = .02, p = .08). Because the path from G1 occupational prestige to G2 likeability was significant only among girls, indirect effects from G1 occupational prestige to G2 SES through G2 likeability and educational attainment were tested on the girls subsample only and turned out to be nonsignificant.

Other indirect paths leading to G2 SES started from G1 educational attainment. The indirect path from G1 educational attainment to G2 SES through G2 academic achievement and

educational attainment was significant (β = .02, p < .001), as was the shorter indirect path involving only academic achievement, not educational attainment (β = .02, p < .05), and the one involving only educational attainment (β = .08, p < .001).

G1 neighborhood risk also predicted G2 SES through various indirect paths. The indirect path from G1 neighborhood risk to G2 SES through the G2 academic achievement and educational attainment was significant ($\beta = -.01$, p < .05), and the one involving only academic achievement (not educational attainment) was marginally significant ($\beta = -.01$, p = .07).

G2 aggression was not related to any G1 predictor. Because the path from G2 aggression to educational attainment was significant only among boys, the indirect effect from aggression to G2 SES through educational attainment were tested on the boys subsample only and turned out to be significant ($\beta = -.08$, p < .01).

Summary of mediation effects. Of all three G1 predictors, only G1 neighborhood risk (where G2 participants grew up) was a direct predictor of G2 SES in adulthood. Nevertheless, all three G1 SES predictors had an indirect relation with G2 SES. Part of this indirect relation was mediated only through academic achievement, and another part was mediated through G2 educational attainment as well. Contrary to hypotheses, emerging psychopathology did not play a role in the continuity of SES across generations.

Modeling the Intergenerational Discontinuity of SES within Families

G2 childhood characteristics as moderators of G1 predictors. On the basis of the hypothesized developmental sequence in which G2 educational attainment is a proximal predictor of G2 SES, we focused our analysis of moderation effects to probe interactions between each of the G1 variables and each of the G2 childhood characteristics in predicting G2 educational attainment. In other words, we verified whether the influence of the sociofamilial context in

which G2 participants grew up on their future educational attainment might differ depending on G2 individual characteristics in childhood.

For heuristic purposes, interactions were first created and entered separately (nonsimultaneously) in a regression model, as a way to identify the specific interactions that would subsequently be confirmed by entering them in the above-described final SEM model. Another benefit of testing interactions in regression models is the possibility of testing for regions of significance (Johnson-Neyman tests). Figures representing significant interactions were created using the following strategy: First, we split the sample at the median value of the G2 childhood variable that served as a moderator. Then, we split each subgroup again at the median value of the G1 variable whose association with the dependent variable was being moderated. In Figures 5 through 8, we depicted the average level of educational attainment for each subgroup of G2 participants using the bars, and the horizontal dotted lines represent educational attainment for the parents of participants included in each subgroup of G2 participants.

Two significant interactions involving G1 educational attainment emerged: One with G2 aggression (β = -.11, p < .001) and one with G2 academic achievement (β = .09, p < .001). As shown in Figure 6, we found that the positive relation between G1 educational attainment and the same variable in G2 participants years later was moderated by G2 participants' aggression in childhood. We used the Johnson-Neyman technique to compute the region of significance for interaction effects (Hayes & Matthes, 2009). This analysis revealed that for participants at 0.74 standard deviation above the mean on aggression or higher, there was no significant association between G1 and G2 educational attainment. Based on Figure 6, it appears that aggressive children who were raised by highly educated parents were unable to benefit from this positive aspect of their familial situation and reached levels of education that were similar to that of

participants raised by parents who had low levels of education. In a similar way, Figure 7 shows that G2 participants' academic achievement moderated the association between G1 and G2 educational attainment. More specifically, there was no significant association between parents' and children's educational attainment for participants at 1.07 standard deviation below the mean on academic achievement or lower. Figure 7 suggests that low-achieving children who were raised by highly educated parents were unable to benefit from this familial situation and reached levels of education that were similar to that of participants raised by parents who had low levels of education.

On the basis of past research showing that internalizing problems may be a risk factor that affects educational attainment and adult SES for boys but not for girls (Caspi et al., 1988), we split the sample based on gender and tested for interaction effects involving G1 SES (occupational prestige and neighborhood risk) and G2 social withdrawal. Again, interactions were used as predictors of G2 educational attainment. A significant interaction emerged between G1 occupational prestige and G2 social withdrawal for boys (β = .12, p < .01). We found that there was a significant association between G1 occupational prestige and G2 educational attainment for male participants only when they scored at 1.26 standard deviation above the mean on the social withdrawal scale or higher. Figure 8 suggests that a familial context in which parents had low-level occupations negatively affected boys' ability to reach high levels of educational attainment only if these children were highly withdrawn. In contrast, boys from low-SES families who tended to be outgoing reached higher levels of educational attainment, and so did boys whose parents had high-level occupations (regardless of their tendency to be withdrawn).

28

We also found a significant G1 Occupational Prestige \times G2 Social Withdrawal interaction for girls (β = -.11, p < .001), but the sign of the interaction effect was opposite to that we found for boys. We found that the association between G1 occupational prestige and G2 girls' educational attainment was only significant for those who were at 0.35 standard deviation below the mean on the social withdrawal scale or lower (i.e., girls who were relatively outgoing). That is, parents' occupational prestige influenced their daughter's future educational attainment only when the child was relatively outgoing. Figure 9 suggests that girls' ability to reach high levels of educational attainment was negatively affected by their parents' low occupational prestige only if they were outgoing. In contrast, withdrawn girls whose parents had low-level occupations were relatively protected and reached higher levels of education, and so did girls raised by parents who had high-level occupations. Overall, our results thus suggest that social withdrawal played opposite roles for relatively low-SES boys and girls. We expected that boys presenting withdrawal issues and living in low-SES families would be at risk for low educational attainment, but the fact that low-SES, outgoing girls were also at risk was a new and unexpected finding.

To verify whether some of the interactions were relatively stronger than others, we also ran another regression model and included all three interactions simultaneously (G1 Educational Attainment \times G2 Aggression; G1 Educational Attainment \times G2 Academic Achievement; G1 Occupational Prestige \times G2 Social Withdrawal). G1 Educational Attainment \times G2 Aggression remained significant in the combined gender model, whereas G1 Occupational Prestige \times G2 Social Withdrawal remained significant in the girls' model.

Summary of moderation effects. In summary, several childhood characteristics of G2 participants moderated the relation between family (G1) background and G2 participants' educational attainment in adulthood. High parental education would normally help children attain high levels of schooling themselves. However, high levels of aggression and low academic

achievement prevented children from benefiting from their parents' education. Gender differences emerged for the moderating role of G2 childhood social withdrawal. Among the children of parents with low occupational prestige, boys with a tendency to be withdrawn were at risk for reaching low levels of educational attainment, whereas outgoing boys were protected. In contrast, still among low-SES children, girls who were more outgoing during childhood were at risk for reaching low levels of educational attainment, whereas girls who were more socially withdrawn were protected.

Discussion

The main goal of this study was to test for the role of emerging child characteristics in moderating the continuity of SES conditions within families from one generation to the next, under conditions in which extra-familial, sociopolitical factors could facilitate upward social mobility. The concerns that drove the initiation of social policies increasing access to secondary and postsecondary education 50 years ago in Québec are still relevant today in communities that are making concerted efforts to promote higher education levels in their population. Our study may be particularly relevant to emerging economies and geographic regions where labor skills have not yet adapted to recent changes in demand from global economic markets (Sondergaard et al., 2012). Our multigenerational study represents a rare chance to test the hypothesis that for some children, emerging psychopathology can play a moderating role and thereby negatively affect their ability to take advantage of educational opportunities that could contribute to their long-term socioeconomic well-being. However, for other children special strengths boost their ability to benefit from extra-familial resources, with positive impacts on their social mobility.

The Quiet Revolution provided a "natural experiment" in which the influence of children's emerging psychopathology and psychosocial adjustment on upward social mobility could be examined. The Quiet Revolution had a particular impact on relatively disadvantaged

families, effectively and rapidly raising educational levels and SES from one generation to the next. This generational shift was clearly visible in Figure 1. However, child aggression, social withdrawal, and academic achievement played a role as moderators of intergenerational change. The results illuminate how child characteristics, in particular child problems related to disruptive behavior, social and emotional problems, and individual academic skills, were influential in determining the outcome of this large social and educational transformation. This study also investigated gender differences in the mediation and moderation of change through psychopathology and other child characteristics.

Discontinuity in SES Driven by Sociopolitical Change

As expected based on historical accounts of the Quiet Revolution in Québec (Lacoursière et al., 2011; Langlois, 1992), children growing up during the 1960s and 1970s in traditionally disadvantaged families had the opportunity to improve their socioeconomic condition considerably because of a facilitated access to newly created and expanded secondary programs, public colleges, and universities. Other social changes that were more or less closely related to the Quiet Revolution likely contributed further to improving G2 participants' SES relative to that of their parents, including easier access to contraception that reduced the size of families and their financial burden and an evolution of social norms that enabled more women to occupy jobs instead of being homemakers.

The effects of social changes on educational attainment of our study's G2 participants compared with that of their parents were rapid and quite noticeable, with an overall increase of almost 3 years of school attendance. This increase in education was accompanied by a commensurate improvement in SES from G1 to G2, with the new generation being better able to access more prestigious jobs than were their parents. Although this outcome might seem obvious, improvement in employment does not always follow from an increase in the population's

education. For example, at the turn of the twenty-first century, about half of college graduates in the Republic of Ireland were unemployed or underemployed, and many part-time young workers occupied precarious jobs because they were unable to find full-time employment (United Nations Department of Economic and Social Affairs, 2003). The disconnection between education and occupational opportunities can have financial consequences (e.g., difficulty reimbursing student loans) and human costs (e.g., decreased life satisfaction, delayed family formation). In the Québécois population, however, increased education led to the intended improvement in occupational status, as seen in the G2 cohort.

Child Characteristics Influencing the Continuity of SES

Before we investigated children's characteristics as variables that moderate their ability to benefit from external opportunities offered to them, we studied how children may contribute to some level of consistency in family SES from one generation to the next, by testing for mediation effects. The first step of this mediation process shows significant relations between G1 SES (educational attainment, neighborhood risk, and occupational prestige) and G2 academic achievement in childhood, thus supporting both the social causation and the social selection theories of intergenerational continuity in SES (Conger & Donnellan, 2007). In fact, the social causation theory suggests that parents' access to resources (money, services, human capital) facilitates children's access to higher SES levels later on. The fact that children's academic achievement is predicted by their family's occupational prestige and by lower neighborhood risk, independently from parental educational attainment, suggests that family resources help children reach the first step toward educational attainment and higher SES in adulthood. Conversely, the fact that parents' educational attainment predicts their child's academic achievement independently from the additional resources that are generally associated with education also suggests that genetically determined academic talent and effective preparation for schooling (e.g., reading to young children) by more educated parents may play a role in the continuity of SES from G1 to G2, thus supporting the social selection model as well.

Because a child's academic achievement is the only G2 childhood predictor that had an approximate equivalent that had been measured in the previous generation (i.e., G1 educational attainment), it is difficult to interpret our study results in light of the social selection model for other aspects of a child's adjustment. In fact, inferences about genetic transmission of other child characteristics (aggression, social withdrawal, likeability) would require close equivalents measured in G1 participants, which are not available. Nevertheless, we can relate our study results to the social causation theory. Specifically, it appears that resources available to G1 participants contributed to their child's likeability among their classmates. This suggests that above and beyond their own positive or negative individual characteristics, children whose parents have relatively more wealth and occupational prestige were better liked by their classmates. It could be that disadvantaged G2 participants could not afford to participate in extracurricular activities that would have contributed to their visibility in their peer group and that would have provided opportunities to develop social skills and opportunities to form friendship bonds with more classmates.

This hypothetical developmental sequence is supported by results from Conger and colleagues (2012) who found that parents' economic hardship has a negative impact both on children's affiliation with conventional peers and on their involvement in extracurricular activities, which ultimately affect their educational attainment and SES in adulthood. Because childhood likeability contributes to various components of G2 SES (educational attainment and economic—occupational indicators), further investigation might be valuable in terms of understanding the processes whereby early SES conditions influence social competence and other

aspects of likeability and peer relations. Such studies should also control for parents' own likeability as a predictor.

The social causation theory suggests that as family SES increases, so does parents' ability to afford services that will help their children when they show signs of emerging psychopathology. This theory would therefore suggest a negative association between G1 SES and G2 psychopathology symptoms. However, in the study sample, G1 SES indicators were unrelated to aggression or social withdrawal among G2 children. When such associations do not exist, it is impossible for child psychopathology to be a mediator of the association between G1 SES and G2 SES. In other words, child emerging psychopathology does not appear to be one of the mechanisms through which the lack of parental resources affected G2 participants' future SES level. Yet, the relatively low SES of participating families may account for this nonsignificant result. In fact, it is possible that mental health services were unaffordable even for families that had the highest SES in our sample. Perhaps emerging psychopathology would mediate the association between G1 and G2 SES in a sample that would include the full range of SES represented in the Québec population at the time, because families at the high end of the SES scale could afford to pay for mental health services.

We also found that G2 boys' aggressive behavior was not a mediator of G1 SES, but instead, it had an independent influence on their future SES. This finding is consistent with the notion that aggressive behavior can be detrimental to students' relations with peers and teachers at school, which in turn can have negative consequences on school adjustment and persistence (Mercer & DeRosier, 2008). More important, the impact of early aggression on G2 educational attainment among males was not simply tied to the continuity of dysfunction over time from one context to another: A child's aggression also had a moderating role in the relation between G1 SES and G2 educational attainment, as described below.

Child Characteristics Influencing the Discontinuity of SES

The most important contribution of this study with regard to the theme of this special section was to show that children influence their own developmental paths toward SES in adulthood, as suggested by the interactionist model of SES transmission across generations (Conger & Donnellan, 2007). In some cases, children have strengths that enable them to gain more from their environmental resources than expected and thereby surpass what could be expected for them in terms of educational attainment. In contrast, other children influence their future in a harmful way, such that some of their individual challenges (e.g., emerging psychopathology) get in the way of healthy development in spite of supportive environmental conditions.

When examining interaction effects, we found that children exhibiting more aggression were less likely to benefit from having educated parents when it comes to reaching high levels of educational attainment. There are several possible explanations for this result. Perhaps parents of aggressive children spend more time and energy managing their inappropriate behaviors than helping them with schoolwork, even if these parents have the necessary knowledge and skills to provide academic support. It is also possible that over time, parents of aggressive children have learned to avoid interactions that may trigger anger and aggressive reactions from their son or daughter, which parents experience as particularly aversive. In particular, children who encounter academic difficulties may find that working through them is a frustrating experience, and their lack of ability to manage their negative feelings about schoolwork could make parents' involvement in their child's schoolwork a punishing experience that they try to avoid as much as possible. This pattern would unfortunately result in detrimental consequences for the child's ability to do well in school over the long term.

Also consistent with the interactionist prespective, we found that children with low academic competence were generally unable to benefit from having educated parents. This finding suggests that children influence their own educational attainment years later: Depending on their natural academic abilities, some children are in a better position to take advantage of a rich intellectual environment at home than are others, which is another way in which children's characteristics influence their own life trajectory. It is noteworthy that this effect was less robust than the G1 Educational Attainment × G2 Aggression interaction, because we were unable to establish its significance after controlling for this other interaction. This finding thus warrants replication in future studies.

Our results may indirectly point to other aspects of emerging psychopathology that negatively affect G2 social mobility, considering that low academic achievement may hide disorders such as attention deficits or learning disabilities. That being said, the increase in educational attainment observed from G1 to G2 in families where parents had low levels of education was not limited to high-achieving children. On average, as shown in Figure 7, both low- and high-achieving children surpassed their parents' education by many years, whereas this intergenerational increase in education was subtler in children raised by the most educated parents in the sample. It is encouraging to see that positive societal changes that are meant to break the cycle of poverty in families did not translate into a "Matthew effect," wherein individuals who benefit from more favorable familial conditions in the first place show more improvement than their disadvantaged counterparts when they have access to similar extrafamilial resources (cf. Bakermans-Kranenburg, van IJzendoorn, & Bradley, 2005). In fact, even if high-achieving children from high SES background reached the highest levels of schooling in absolute numbers, those who benefited the most from the new social policies to improve their condition relative to that of their parents were G2 participants raised in low-SES G1 families.

36

Last, children's social withdrawal had a significant influence on their future life trajectories, and this finding was most robust in the female subsample as it was maintained after controlling for the other two above-mentioned interactions. Figure 8 suggests that being outgoing enabled boys to take better advantage of the new social policies than withdrawn boys; in fact, the former showed greater improvements in educational attainment relative to their parents' education. Because withdrawal only had negative educational consequences for boys who were raised by parents who had low levels of occupational prestige, we can relate these findings to those of a diathesis—stress model, wherein vulnerable individuals (withdrawn boys) only encounter negative consequences (low educational attainment) when they happen to be in a stressful situation (low SES background). Nevertheless, it is important to keep in mind that even if withdrawn boys from low-SES families were the ones who reached the lowest levels of educational attainment, their level of education still improved by many years as compared to that of their parents, thus suggesting that the new social policies had a high efficacy overall.

In contrast, coming from a family in which parents had low occupational prestige was a risk factor for girls who were more outgoing than average. This finding points to the importance of considering cultural norms about gender roles as moderators of the impact of specific individual characteristics on one's development not only in childhood, but most likely throughout one's life (Schwartzman, Verlaan, Peters, & Serbin, 1995). In fact, even if gender stereotypes may have changed somewhat since the study was initiated in the 1970s, males from this sample (who were educated during the 1970s and 1980s) were probably expected to be more socially outgoing and dominant, whereas females raised at this period were certainly expected to be more reserved behaviorally and more compliant than boys during middle childhood and adolescence (Serbin, Powishta, & Gulko, 1993). Our data showed that boys displaying high levels of social withdrawal engaged in low levels of aggression (r = -.16, p < .05), thus suggesting that they may

37

be perceived as lacking in conformity to expected male behavior. Engaging in behaviors that were sharply inconsistent with traditional gender roles was an obstacle to boys' and girls' educational attainment if they were raised in low-SES families. This could be explained by nontraditional children's dislike for traditional institutions such as school, or by negative reactions from the social milieu, especially at school, which would not provide as much support for the educational success of individuals who failed to fit in the group and to conform to cultural expectations. Negative developmental consequences observed in low-SES, withdrawn boys parallel results obtained by Caspi et al. (1988), who studied a cohort of children born in the late 1920s. They found that shy boys who presented delays in the attainment of major life milestones (marriage, career, fatherhood) reached lower occupational attainment, whereas shy girls followed a typical life course.

However, our study suggests that developmental risks associated with a low-SES background were more pronounced among outgoing girls. These girls' greater movement toward the peer group might explain such findings. In fact, low-SES parents are often forced to live in unsafe neighborhoods, and they also face stressful life events that can decrease their ability to monitor their children's activities and friendships. This combination of factors constitutes a particularly risky situation for girls, whose involvement in problem behavior is highly dependent on their access to deviant peers who are easy to find in an unsafe neighborhood (Caspi, Lynam, Moffitt, & Silva, 1993). Contacts with deviant peers can precipitate early pregnancy (Dishion, Ha, & Véronneau, 2012), with deleterious consequences on girls' educational opportunities (Serbin, Peters, McAffer, & Schwartzman, 1991). In contrast, more introverted girls would be less likely to join a group of deviant peers and to run the risk of early drug use and pregnancy, thus protecting them from early school dropout and its negative consequences on the level of SES they can reach in adulthood.

Our findings about the impact of social withdrawal on a child's development are particularly interesting because they suggest not only that children's individual characteristics affect their receptiveness to environmental influences, but also that children's characteristics might interact amongst themselves (i.e., child's emerging psychopathology interacting with gender). Although we did not explicitly test for three-way interactions in this study, our results open the door to much more complex research questions, because any individual factor, such as social withdrawal, can represent either a protective or a risk factor, depending on other personal characteristics and probably depending on developmental environment and context.

Strengths and Limitations

This multigenerational prospective study that spanned more than three decades presents a rare opportunity to examine the influence of children's emerging psychopathology on their own life path, and in particular on their future SES level, while taking into account the socioeconomic conditions in which they grew up. Further, the sociohistorical context in which this study took place in the aftermath of the Quiet Revolution in Québec provided a "natural experiment" which made it possible to verify whether children's emerging psychopathology or academic problems would negatively affect their ability to take advantage of the newly established, affordable education institutions available to them. The many sources of information used to measure this study's variables (self-reports, peer nominations, school board and government records) also strengthen the validity of our results.

In spite of these strengths, this study also had some limitations. First, the variables under study prevented us from using an experimental design; therefore, we had to use a correlational design that made it impossible to draw true causal inferences from current results. Second, it was not possible to administer clinical diagnostic interviews to such a large sample of participants in childhood; consequently, peer-nominated aggression and social withdrawal measured in this

study can be considered only as early signs of potential psychopathology rather than clinical diagnoses of externalizing and internalizing issues. In addition, it would have been interesting to test for the presence of sensitive developmental periods. For example, individuals who experienced the societal changes of the Quiet Revolution at a particular age may have benefited more than younger or older individuals. However, changes in the school system that improved access to higher education occurred several years before G2 participants reached that point in their studies. Questions about sensitive developmental periods could only be answered if our sample had included slightly older participants who attended school just before and during the period of the Quiet Revolution, but this was not the case. Last, although the sociohistorical context in which this study was conducted is similar in some ways to the current situation in other regions of the world, the specific context in which the Quiet Revolution developed many decades ago in Québec is unique. Different cultural traditions and the new reality of a global economy make it necessary to examine the impact of facilitated access to higher education on the (dis)continuity of SES across generations in different geocultural and economic contexts.

Future Directions for Translating Research on the Influential Child Into Preventive Interventions

Our study underscores the need to take into account many systemic levels when planning interventions aimed at improving children's psychological health and their progression toward a standard of living that will contribute to maintaining their physical and psychological well-being. The most common interventions with respect to child psychopathology still primarily target the child's behavior. Our findings that individual child characteristics moderate the influence of family background in predicting future education and employment support this current practice, but other findings from this study reveal that the practice is too limited in scope.

Considering the embedded systems structure put forward by the bioecological model (Bronfenbrenner & Morris, 2006), the macrosystem often appears to be least accessible to direct intervention, even if it has an impact on all other lower level systems. However, this study shows how a well-planned, large-scale governmental policy affecting the macrosystem can have a real impact on the improvement of socioeconomic conditions for families that had traditionally suffered poverty. Large-scale social programs, such as the creation of new and affordable secondary and higher education institutions during the Quiet Revolution in Québec, permeate lower level systems and enhance individuals' ability to improve their own conditions. Those changes benefited not only children who surpassed their parents' SES, but also the society as a whole in that it had better qualified workers for the evolving job market, such that we can expect lower rates of social, health, and psychological problems that are more common among low-SES individuals (Ashford et al., 2008; van Oort et al., 2011; Cohen et al. 2010). Results of this study are thus particularly relevant today for all countries where improving the population's education is a goal for economic and social progress. In particular, Patron and Vaillant (2012) have pointed out that many developing countries still run behind in rates of elementary, secondary, and tertiary education completion and suffer negative consequences, such as reduced competitiveness in the world's globalized economy. Many strategies have been put forward to make schooling more accessible and affordable, with positive results on rates of school enrollment, attendance, and educational attainment in various countries, including Mexico, Malawi, and Kenya (Kremer, Brannen, & Glennerster, 2013).

In conclusion, results of our study also suggest that large-scale social policies are essential to break the cycle of poverty in disadvantaged families, but they are not sufficient to address the needs of at-risk children. Such policies must be supplemented by more specific interventions that target the microsystem (particularly the parents, but also teachers and the peer group) and at-risk

children themselves to have a real impact on their development and long-term well-being. In particular, interventions that help aggressive children to learn how to manage their impulses and how to solve problems in a peaceful manner, as well as early cognitive stimulation programs that can enhance academic achievement (e.g., Perry Preschool and Abecedarian programs; see review by Barnett, 2011), would be good complementary interventions for children showing early behavioral or learning difficulties.

References

- Achenbach, T. M., & Edelbrock, C. (1983). *The Child Behavior Checklist and revised child behavior profile*. University of Vermont, Department of Psychiatry. Burlington, VT.
- Agostin, T. M., & Bain, S. K. (1997). Predicting early school success with developmental and social skills screeners. *Psychology in the Schools*, *34*(3), 219–228. doi: 10.1002/(sici)1520-6807(199707)34:3<219::aid-pits4>3.0.co;2-j
- Almeida, D. M., Neupert, S. D., Banks, S. R., & Serido, J. (2005). Do daily stress processes account for socioeconomic health disparities? *The Journals of Gerontology*, 60B, 34–39.
- Ashford, J., Smit, F., van Lier, P. A. C., Cuijpers, P., & Koot, H. M. (2008). Early risk indicators of internalizing problems in late childhood: A 9-year longitudinal study. *Journal of Child Psychology and Psychiatry*, 49, 774–780. doi: 10.1111/j.1469-7610.2008.01889.x
- Bakermans-Kranenburg, M. J., van IJzendoorn, M. H., & Bradley, R. H. (2005). Those who have, receive: The Matthew effect in early childhood intervention in the home environment. *Review of Educational Research*, 75(1), 1-26. doi: 10.3102/00346543075001001
- Barnett, W. S. (2011). Effectiveness of early educational intervention. *Science*, *333*(6045), 975-978. doi: 10.1126/science.1204534
- Beal, S. J., & Crockett, L. J. (2010). Adolescents' occupational and educational aspirations and expectations: Links to high school activities and adult educational attainment.

 *Developmental Psychology, 46(1), 258–265.
- Beller, E., & Hout, M. (2006). Welfare states and social mobility: How educational and social policy may affect cross-national differences in the association between occupational origins and destinations. *Research in Social Stratification and Mobility*, 24(4), 353–365. doi: http://dx.doi.org/10.1016/j.rssm.2006.10.001

- Bradley, R. H., & Corwyn, R. F. (2002). Socioeconomic status and child development. *Annual Review of Psychology*, *53*(1), 371–399. doi: 10.1146/annurev.psych.53.100901.135233
- Bronfenbrenner, U., & Morris, P. A. (2006). The bioecological model of human development. In R. M. Lerner & W. Damon (Eds.), *Handbook of child psychology: Vol 1. Theoretical models of human development* (6th ed., pp. 793–828). New York, NY: Wiley.
- Caspi, A., Elder, G. H., & Bem, D. J. (1987). Moving against the world: Life-course patterns of explosive children. *Developmental Psychology*, 23(2), 308–313. doi: 10.1037/0012-1649.23.2.308
- Caspi, A., Elder, G. H., Bem, D. J. (1988). Moving away from the world: Life-course patterns of shy children. *Developmental Psychology*, 24(6), 824–831. doi: 10.1037/0012-1649.24.6.824
- Caspi, A., Lynam, D., Moffitt, T. E., & Silva, P. A. (1993). Unraveling girls' delinquency: Biological, dispositional, and contextual contributions to adolescent misbehavior.

 Developmental Psychology, 29(1), 19–30.
- Cicchetti, D. (1993). Developmental psychopathology: Reactions, reflections, projections.

 *Developmental Review, 13(4), 471–502. doi: 10.1006/drev.1993.1021
- Cohen, S., Janicki-Deverts, D., Chen, E., & Matthews, K. A. (2010). Childhood socioeconomic status and adult health. *Annals of the New York Academy of Sciences*, 1186(1), 37–55. doi: 10.1111/j.1749-6632.2009.05334.x
- Conger, K. J., Martin, M. J., Reeb, B. T., Little, W. M., Craine, J. L., Shebloski, B., & Conger,
 R. D. (2012). Economic hardship and its consequences across generations. In V.
 Maholmes & R. B. King (Eds.), Oxford Handbook of Child Development and Poverty, (pp. 37-53). New York: Oxford University Press.
- Conger, R. D., Conger, K. J., & Martin, M. J. (2010). Socioeconomic status, family processes,

- and individual development. *Journal of Marriage and Family, 72*(3), 685–704. doi: 10.1111/j.1741-3737.2010.00725.x
- Conger, R. D., & Donnellan, M. B. (2007). An interactionist perspective on the socioeconomic context of human development. *Annual Review of Psychology*, *58*, 175–199. doi: 10.1146/annurev.psych.58.110405.085551
- Conger, R. D., Wallace, L. E., Sun, Y., Simons, R. L., McLoyd, V. C., & Brody, G. H. (2002).
 Economic pressure in African American families: A replication and extension of the family stress model. *Developmental Psychology*, 38(2), 179–193. doi: 10.1037/0012-1649.38.2.179
- Dishion, T. J., Ha, T., & Véronneau, M.-H. (2012). An ecological analysis of the effects of deviant peer clustering on sexual promiscuity, problem behavior, and childbearing from early adolescence to adulthood: An enhancement of the life history framework.

 *Developmental Psychology, 48(3), 703–717. doi: 10.1037/a0027304
- Donnellan, M. B., Conger, K. J., McAdams, K. K., & Neppl, T. K. (2009). Personal characteristics and resilience to economic hardship and its consequences: Conceptual issues and empirical illustrations. *Journal of Personality*, 77(6), 1645–1675. doi: 10.1111/j.1467-6494.2009.00596.x
- Dubow, E. F., Boxer, P., & Huesmann, L. R. (2009). Long-term effects of parents' education on children's educational and occupational success: Mediation by family interactions, child aggression, and teenage aspirations. *Merrill-Palmer Quarterly*, 55(3), 224–249.
- Grubb, W. N. (1993). The varied economic returns to postsecondary education: New evidence from the class of 1972. *The Journal of Human Resources*, 28(2), 365–382. doi: 10.2307/146208
- Haas, S. A., & Fosse, N. E. (2008). Health and the educational attainment of adolescents:

- Evidence from the NLSY97. Journal of Health and Social Behavior, 49(2), 178–192.
- Hardy, J. B., Shapiro, S., Mellits, E. D., Skinner, E. A., Astone, N. M., Ensminger, M., . . . Starfield, B. H. (1997). Self-sufficiency at ages 27 to 33 years: Factors present between birth and 18 years that predict educational attainment among children born to inner-city families. *Pediatrics*, 99(1), 80–87. doi: 10.1542/peds.99.1.80
- Hayes, A. F., & Matthes, J. (2009). Computational procedures for probing interactions in OLS and logistic regression: SPSS and SAS implementations. *Behavior Research Methods*, 41, 924–936.
- Hu, L. T., & Bentler, P. M. (1999). Cutoff criteria for fit indexes in covariance structure analysis:

 Conventional criteria versus new alternatives. *Structural Equation Modeling*, *6*(1), 1–55.

 doi: 10.1080/10705519909540118
- Institut de la Statistique du Québec. (2001). Portrait social du Québec. Données et analyses.

 [Social portrait of Québec. Data and analyses]. Les conditions de vie (2001 ed.). Québec (QC): Gouvernement du Québec.
- Jimerson, S. R., Ferguson, P., Whipple, A. D., Anderson, G. E., & Dalton, M. J. (2002).
 Exploring the association between grade retention and dropout: A longitudinal study examining socio-emotional, behavioral, and achievement characteristics of retained students. *California School Psychologist*, 7, 51–62.
- Johnson, W., Brett, C. E., & Deary, I. J. (2010). The pivotal role of education in the association between ability and social class attainment: A look across three generations. *Intelligence*, 38(1), 55–65. doi: 10.1016/j.intell.2009.11.008
- Judge, T. A., Klinger, R. L., & Simon, L. S. (2010). Time is on my side: Time, general mental ability, human capital, and extrinsic career success. *Journal of Applied Psychology*, 95(1), 92–107. doi: 10.1037/a0017594

- Kokko, K., & Pulkkinen, L. (2000). Aggression in childhood and long-term unemployment in adulthood: A cycle of maladaptation and some protective factors. *Developmental Psychology*, *36*(4), 463–472. doi: 10.1037/0012-1649.36.4.463
- Kokko, K., Pulkkinen, L., Mesiäinen, P., & Lyyra, A.-L. (2008). Trajectories based on postcomprehensive and higher education: Their correlates and antecedents. *Journal of Social Issues*, 64(1), 59–76. doi: 10.1111/j.1540-4560.2008.00548.x
- Kremer, M., Brannen, C., & Glennerster, R. (2013). The challenge of education and learning in the developing world. *Science*, *340*(6130), 297–300. doi: 10.1126/science.1235350
- Lacoursière, J., Provencher, J., & Vaugeois, D. (2011). Canada-Québec: Synthèse historique, 1534–2010. [Canada-Québec: Historical synthesis, 1534–2010.] Sillery, QC, Canada: Septentrion.
- Langlois, S. (1992). *Recent social trends in Quebec, 1960–1990*. Montreal, Quebec, Canada: McGill-Queen's University Press.
- Lardon, C., & Jason, L. (1992). Validating a brief pupil evaluation inventory. *Journal of Abnormal Child Psychology*, 20(4), 367–376. doi: 10.1007/BF00918982
- Marjoribanks, K. (2005). Family background, academic achievement, and educational aspirations as predictors of Australian young adults' educational attainment. *Psychological Reports*, 96(3), 751–754.
- Martin, M. J., Conger, R. D., Schofield, T. J., Dogan, S. J., Widaman, K. F., Donnellan, M. B., & Neppl, T. K. (2010). Evaluation of the interactionist model of socioeconomic status and problem behavior: A developmental cascade across generations. *Development and Psychopathology*, 22(3), 695–713. doi: 10.1017/s0954579410000374
- McLeod, J. D., & Kaiser, K. (2004). Childhood emotional and behavioral problems and educational attainment. *American Sociological Review*, 69(5), 636–658.

- McLoyd, V. C. (1998). Socioeconomic disadvantage and child development. *American Psychologist*, *53*(2), 185–204. doi: 10.1037/0003-066X.53.2.185
- Melby, J. N., Conger, R. D., Fang, S.-A., Wickrama, K. A. S., & Conger, K. J. (2008).

 Adolescent family experiences and educational attainment during early adulthood.

 Developmental Psychology, 44(6), 1519–1536.
- Menec, V. H., Shooshtari, S., Nowicki, S., & Fournier, S. (2010). Does the relationship between neighborhood socioeconomic status and health outcomes persist into very old age? A population-based study. *Journal of Aging and Health*, 22(1), 27–47. doi: 10.1177/0898264309349029
- Mercer, S. H., & DeRosier, M. E. (2008). Teacher preference, peer rejection, and student aggression: A prospective study of transactional influence and independent contributions to emotional adjustment and grades. *Journal of School Psychology*, 46(6), 661-685.
- Miech, R. A., Caspi, A., Moffitt, T. E., Wright, B. R. E., & Silva, P. A. (1999). Low socioeconomic status and mental disorders: A longitudinal study of selection and causation during young adulthood. *American Journal of Sociology*, 104, 1096–1131. doi: 10.1086/210137
- Murphy, J. M., Olivier, D. C., Monson, R. R., Sobol, A. M., Federman, E. B., & Leighton, A. H. (1991). Depression and anxiety in relation to social status: A prospective epidemiologic study. *Archives of General Psychiatry*, 48, 223–229. doi: 10.1001/archpsyc.1991.01810270035004
- Nock, S. L., & Rossi, P. H. (1979). Household types and social standing. *Social Forces*, *57*, 1325–1345.
- Parker, J. G., & Asher, S. R. (1987). Peer relations and later personal adjustment: Are low-accepted children at risk? *Psychological Bulletin*, *102*(3), 357–389.

- Patron, R., & Vaillant, M. (2012). Can education policy address the wage gap? A note on public skill formation in developing countries. *Journal of International Development*, 24(3), 369–378. doi: 10.1002/jid.1702
- Pekarik, E. G., Prinz, R. J., Liebert, D. E., Weintraub, S., & Neale, J. M. (1976). The Pupil Evaluation Inventory: A sociometric technique for assessing children's social behavior. *Journal of Abnormal Child Psychology*, 4(1), 83–97.
- Pinquart, M., & Sörensen, S. (2000). Influences of socioeconomic status, social network, and competence on subjective well-being in later life: A meta-analysis. *Psychology and Aging*, 15(2), 187–224. doi: 10.1037/0882-7974.15.2.187
- Rapport, M. D., Denney, C. B., Chung, K.-M., & Hustace, K. (2001). Internalizing behavior problems and scholastic achievement in children: Cognitive and behavioral pathways as mediators of outcome. *Journal of Clinical Child Psychology*, *30*(4), 536–551. doi: 10.1207/s15374424jccp3004_10
- Reynolds, A. J., Temple, J. A., Ou, S.-R., Arteaga, I. A., & White, B. A. B. (2011). School-based early childhood education and age-28 well-being: Effects by timing, dosage, and subgroups. *Science*, *333*(6040), 360–364. doi: 10.1126/science.1203618
- Risi, S., Gerhardstein, R., & Kistner, J. (2003). Children's classroom peer relationships and subsequent educational outcomes. *Journal of Clinical Child and Adolescent Psychology*, 32(3), 351–361.
- Roos, L. L., Magoon, J., Gupta, S., Chateau, D., & Veugelers, P. J. (2004). Socioeconomic determinants of mortality in two Canadian provinces: Multilevel modelling and neighborhood context. *Social Science & Medicine*, *59*(7), 1435–1447. doi: http://dx.doi.org/10.1016/j.socscimed.2004.01.024
- Sameroff, A. J. (1975). Transactional models in early social relations. *Human Development*,

- 18(1-2), 65-79.
- Schofield, T. J., Martin, M. J., Conger, K. J., Neppl, T. M., Donnellan, M. B., & Conger, R. D. (2011). Intergenerational transmission of adaptive functioning: A test of the interactionist model of SES and human development. *Child Development*, 82(1), 33–47. doi: 10.1111/j.1467-8624.2010.01539.x
- Schoon, I. (2008). A transgenerational model of status attainment: The potential mediating role of school motivation and education. *National Institute Economic Review*, 205(1), 72–82. doi: 10.1177/0027950108096590
- Schoon, I., Bynner, J., Joshi, H., Parsons, S., Wiggins, R. D., & Sacker, A. (2002). The influence of context, timing, and duration of risk experiences for the passage from childhood to midadulthood. *Child Development*, 73(5), 1486–1504. doi: 10.1111/1467-8624.00485
- Schwartzman, A. E., Bukowski, W., Hastings, P. D., Serbin, L. A., Stack, D. M., & Ledingham, J. (2015). *Psychiatric disorder in a three-generation time frame: Genetic liability, socioecological context, and childhood behavior antecedents*. Manuscript submitted for publication.
- Schwartzman, A. E., Ledingham, J. E., & Serbin, L. A. (1985). Identification of children at risk for adult schizophrenia: A longitudinal study. *International Review of Applied Psychology*, 34(3), 363–380. doi: 10.1111/j.1464-0597.1985.tb01333.x
- Schwartzman, A. E., Verlaan, P., Peters, P., & Serbin L. A. (1995). Sex roles as coercion. In J. McCord (Ed), *Coercion and punishment in long-term perspectives* (pp. 362–375). New York, NY: Cambridge University Press.
- Serbin, L. A., Cooperman, J. M., Peters, P. L., Lehoux, P. M., Stack, D. M., & Schwartzman, A. E. (1998). Intergenerational transfer of psychosocial risk in women with childhood histories

- of aggression, withdrawal, or aggression and withdrawal. *Developmental Psychology*, 34(6), 1246–1262. doi: 10.1037/0012-1649.34.6.1246
- Serbin, L.A., Lyons, J., Marchessault, K., Schwartzman, A., & Ledingham, J. (1987).

 Observational validation of a peer nomination technique for identifying aggressive, withdrawn, and aggressive/withdrawn children. *Journal of Consulting and Clinical Psychology*, 55(1), 109–110.
- Serbin, L. A., Peters, P. L., McAffer, V. J., & Schwartzman, A. E. (1991). Childhood aggression and withdrawal as predictors of adolescent pregnancy, early parenthood, and environmental risk for the next generation. *Canadian Journal of Behavioural Science*, 23(3), 318–331.
- Serbin, L. A., Powlishta, K. K., & Gulko, J. (1993). The development of sex-typing in middle-childhood. *Monographs of the Society for Research in Child Development*, 58(2), Serial no. 232.
- Serbin, L. A., Temcheff, C. E., Cooperman, J. M., Stack, D. M., Ledingham, J., & Schwartzman, A. E. (2011). Predicting family poverty and other disadvantaged conditions for child rearing from childhood aggression and social withdrawal: A 30-year longitudinal study. *International Journal of Behavioral Development*, 35(2), 97–106. doi: 10.1177/0165025410372008
- Sondergaard, L., Murthi, M., Abu-Ghaida, D., Bodewig, C., & Rutkowski, J. (2012). Skills, not just diplomas: Managing education for results in Eastern Europe and Central Asia.

 Washington, DC: World Bank.
- Statistics Canada (2001). *Census Profile*, Catalogue 95-F0184XDB9600 [CD], prepared specifically for Concordia University.

- Statistics Canada (2007). Profil pour le Québec et les Régions de tri d'acheminement,

 Recensement de 2006, Catalogue 94-581-XCB2006003 [CD], prepared specifically for

 Concordia University.
- Trentacosta, C. J., Neppl, T. K., Donnellan, M. B., Scaramella, L. V., Shaw, D. S., & Conger, R.
 D. (2010). Adolescent personality as a prospective predictor of parenting: An interactionist perspective. *Journal of Family Psychology*, 24(6), 721–730. doi: 10.1037/a0021732
- United Nations Department of Economic and Social Affairs. (2003). World Youth Report 2003:

 The global situation of young people. Available from

 http://www.un.org/esa/socdev/unyin/documents/worldyouthreport.pdf.
- van Oort, F. V. A., van der Ende, J., Wadsworth, M. E., Verhulst, F. C., & Achenbach, T. M. (2011). Cross-national comparison of the link between socioeconomic status and emotional and behavioral problems in youths. *Social Psychiatry and Psychiatric Epidemiology*, 46, 167–172. doi: 10.1007/s00127-010-0191-5
- Véronneau, M.-H., & Vitaro, F. (2007). Social experiences with peers and high school graduation: A review of theoretical and empirical research. *Educational Psychology*, 27(3), 419–445. doi: 10.1080/01443410601104320
- Wickrama, K. A. S., Conger, R. D., Lorenz, F. O., & Jung, T. (2008). Family antecedents and consequences of trajectories of depressive symptoms from adolescence to young adulthood: A life course investigation. *Journal of Health & Human Behavior*, 49(4), 468–483.
- Yang, Y. (2008). Social inequalities in happiness in the United States, 1972 to 2004: An ageperiod-cohort analysis. *American Sociological Review*, 73(2), 204–226. doi: 10.1177/000312240807300202

EMERGING PSYCHOPATHOLOGY MODERATES SOCIAL MOBILITY

Table 1. Descriptive Statistics and Correlations

Variable	1	2	3	4	5	6	7	8	9	10	11	12	13	14	15	16	17
1. G2 gender	_																
2. G1 occupational prestige	.01	_															
3. G1 educational attainment	04	.47***	_														
4. G1 SES: % unemployment	.02	26***	32***	_													
5. G1 SES: % single parents	.01	28***	30***	.93***	_												
6. G1 SES: % low education	.07	16***	20***	.68***	.63***												
7. G1 SES: % low income	.03	25***	29***	.93***	.95***	.80***											
8. G1 neighborhood risk index	.04	26***	30***	.96***	.95***	.82***	.99***	_									
9. G2 aggression	.04	06	05	.01	.02	.04	.03	.02									
10. G2 social withdrawal	04	.00	03	.06	.04	.04	.04	.04	07	_							
11. G2 likeability	.06	$.09^{*}$	$.10^{*}$.03	.04	.02	.04	.04	08^{\dagger}	21***	_						
12. G2 academic achievement	.11*	.24***	.28***	24***	20***	14*	20***	20***	28***	30***	.41***	_					
13. G2 educational attainment	.02	.25***	.32***	16***	13**	06	13**	13**	26***	07†	.28***	.46***	_				
14. G2 occupational prestige	02	.19***	.26***	17***	15**	10*	16***	16***	16***	11*	.24***	.33***	.55***	_			
15. G2 income	03	.15**	.18***	07	06	04	08^{\dagger}	06	13**	08 ^t	.24***	.27***	.36***	.50***	_		
16. G2 neighborhood risk index	08	04	08†	.17***	.15**	.17***	.19***	.18***	.02	.13**	08	19***	17***	27***	29***	_	
17. G2 SES factor	.01	.18***	.23***	18***	16***	13**	19***	18***	15***	14**	.26***	.36***	.48***	.81***	.81***	63***	_
Mean		36.77	9.53	0.13	0.22	0.30	0.15	0.01	0.37	0.47	-0.05	4.67	12.40	40.98	53,342	0.02	0.01
Standard deviation		10.85	3.00	0.03	0.05	0.05	0.06	0.99	1.08	1.04	0.95	1.61	2.62	2.24	37,002	1.00	1.00

Note. $\dagger p < .10, *p < .05, **p < .01, ***p < .001$

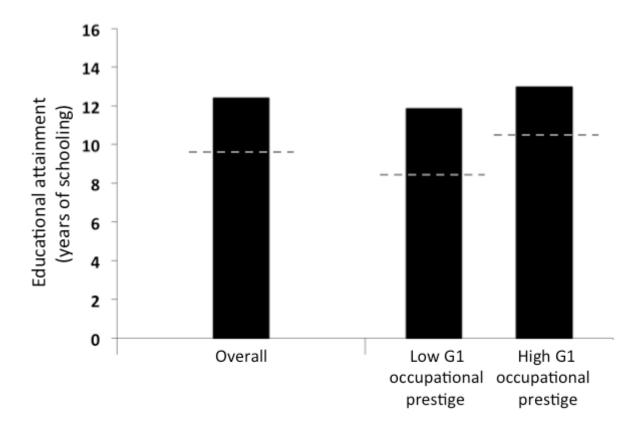


Figure 1. G2 educational attainment (bars) and G1 educational attainment (dotted lines) for the overall sample (left), and also presented separately for families in which parents have low versus high occupational prestige (right).

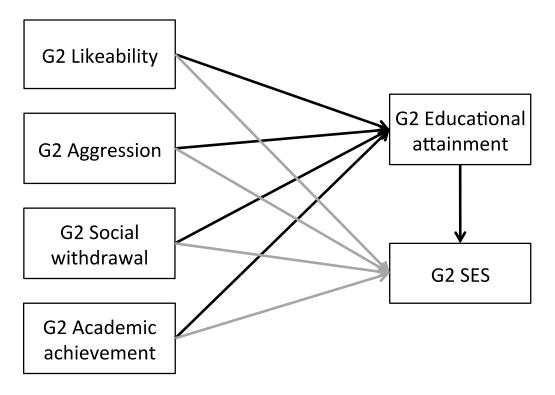


Figure 2. Building the initial model: Step 1. Two models were compared, (a) the full-mediation model, including only the paths that are depicted in black arrows, and (b) the partial mediation model, including the paths that are depicted in black and gray arrows. In both models, autocorrelations among G2 childhood characteristics are also included.

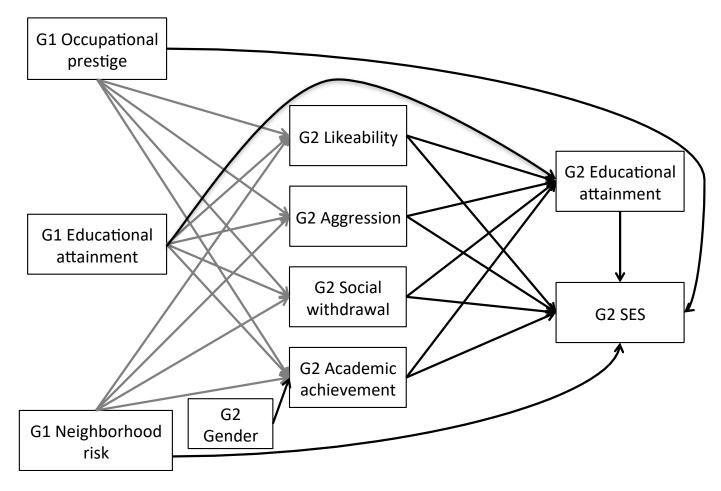


Figure 3. Building the initial model: Step 2. Two models were compared, (a) the direct effect model including only the paths that are depicted in black arrows, and (b) the mediated effect model including paths that are depicted in black and gray arrows. In both models, autocorrelations among G2 childhood characteristics and among G1 characteristics are also included.

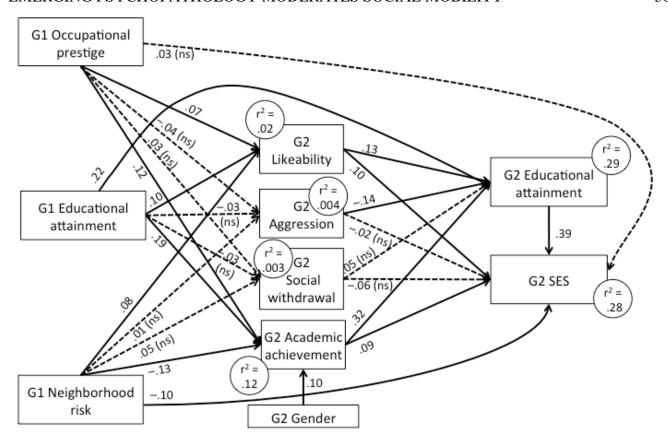


Figure 4. Standardized path coefficients and explained variance for the SEM model prior to trimming nonsignificant paths to achieve a more parsimonious, final model. Dotted lines represent nonsignificant (ns) path coefficients. Mean age of G2 participants at the child assessment (1976–1978) was 10.23 years, SD = 1.61, range = 6.52 to 15.18 years; mean age at the adult assessment (2002–2005) was 37.06 years, SD = 2.62, range = 34 to 40 years.

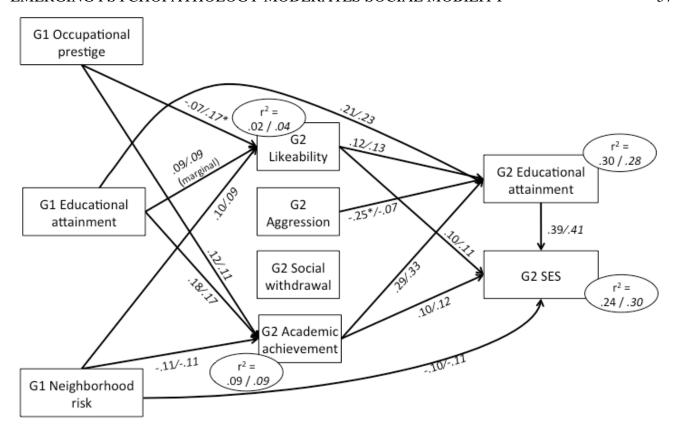


Figure 5. Final model with standardized path coefficients and explained variance for boys (left) and girls (right, italicized). Corresponding unstandardized coefficients are constrained to equality across genders, except for the coefficients marked by an asterisk; these coefficients are only significant for the designated gender.

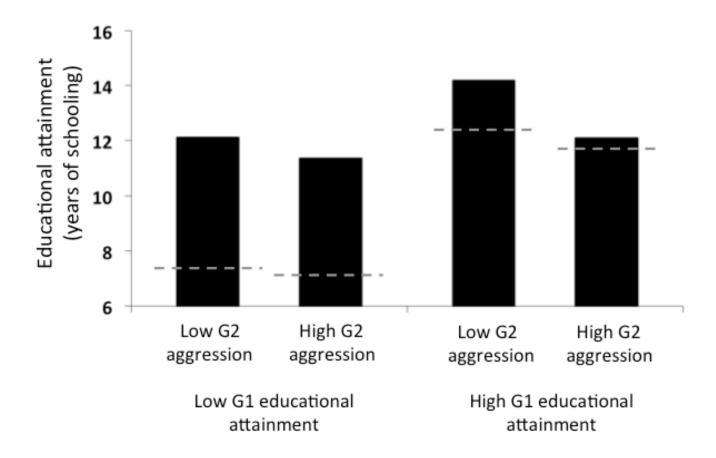


Figure 6. Interaction between G1 educational attainment and G2 aggression predicting G2 educational attainment. Dotted lines represent G1 educational attainment as a function of the various subgroups of G2 participants.

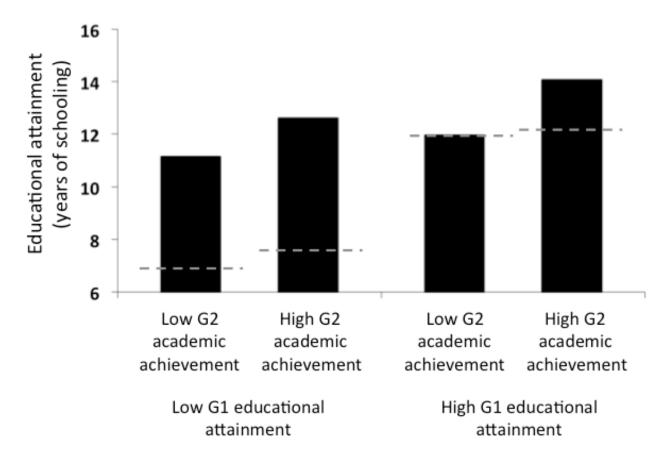


Figure 7. Interaction between G1 educational attainment and G2 academic achievement predicting G2 educational attainment. Dotted lines represent G1 educational attainment as a function of the various subgroups of G2 participants.

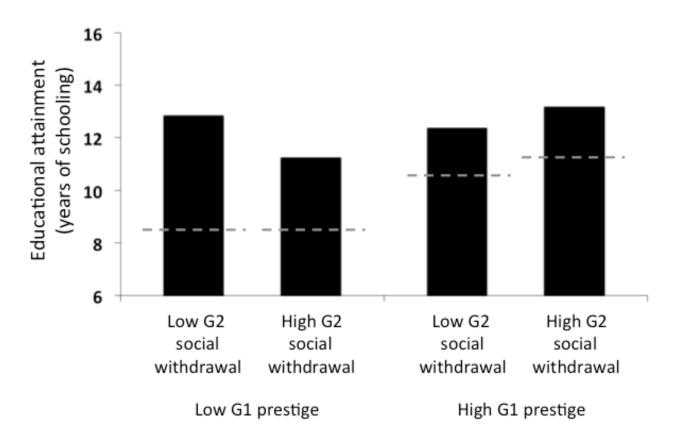


Figure 8. Interaction between G1 occupational prestige and G2 social withdrawal predicting G2 educational attainment for male G2 participants. Dotted lines represent G1 educational attainment as a function of the various subgroups of G2 participants.

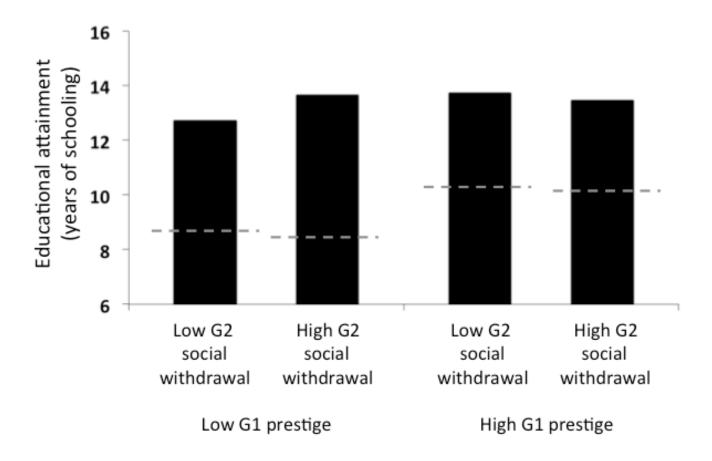


Figure 9. Interaction between G1 occupational prestige and G2 social withdrawal predicting G2 educational attainment for female G2 participants. Dotted lines represent G1 educational attainment as a function of the various subgroups of G2 participants.